# Business Report for FY2019 1st Half

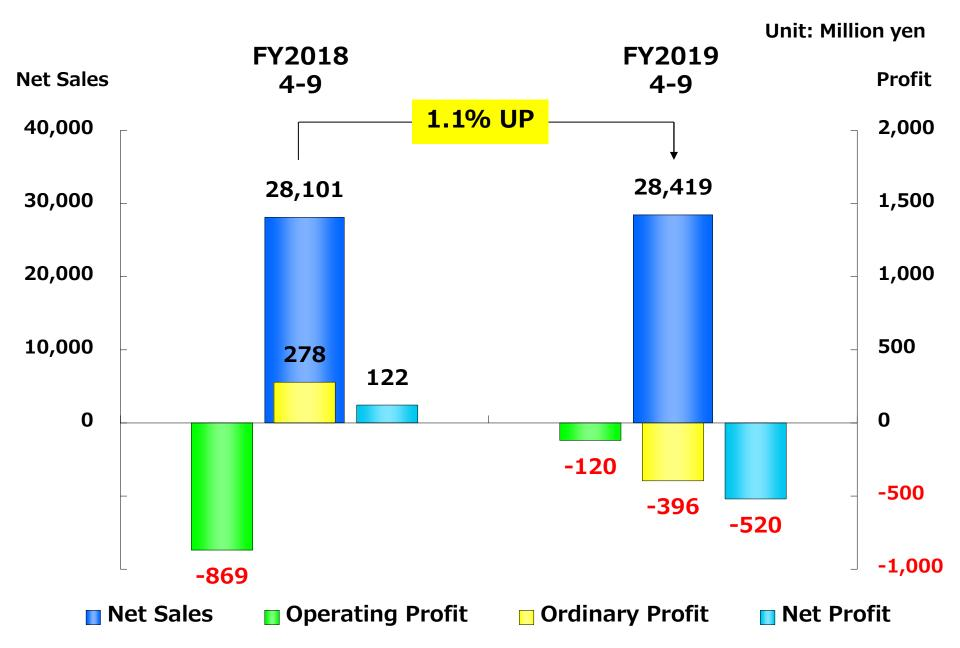


# FY2019 2Q Outline of Financial Statement

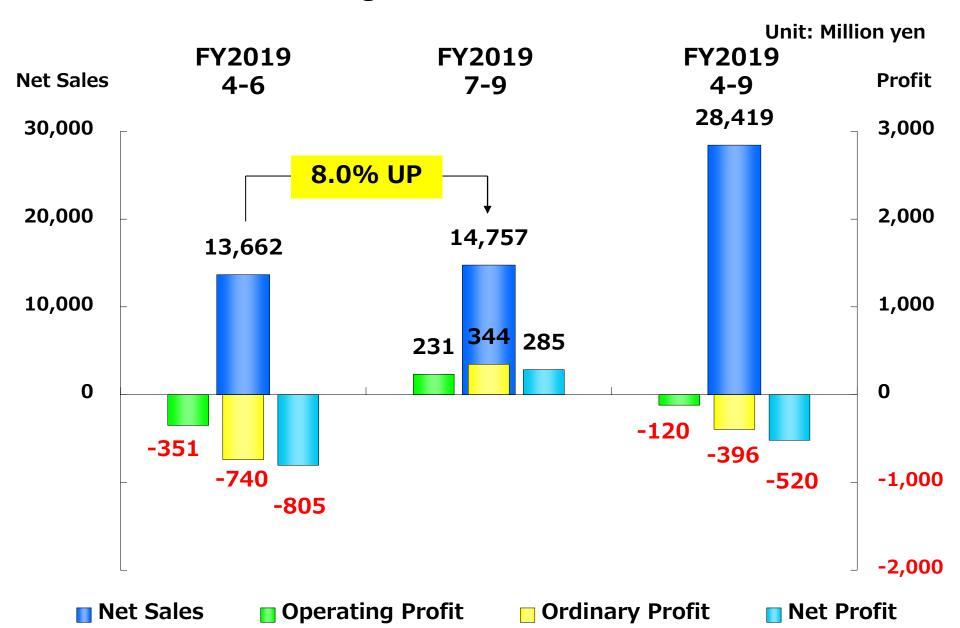
**Executive Vice President and CFO** 

KOHEI OHGAKI

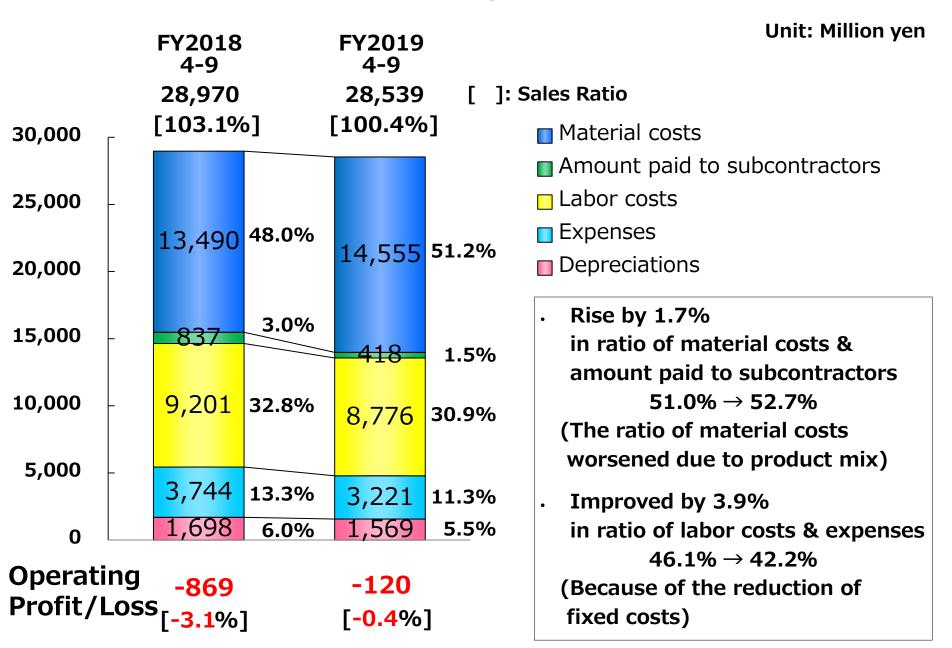
# <Consolidated> 2Q Financial Results



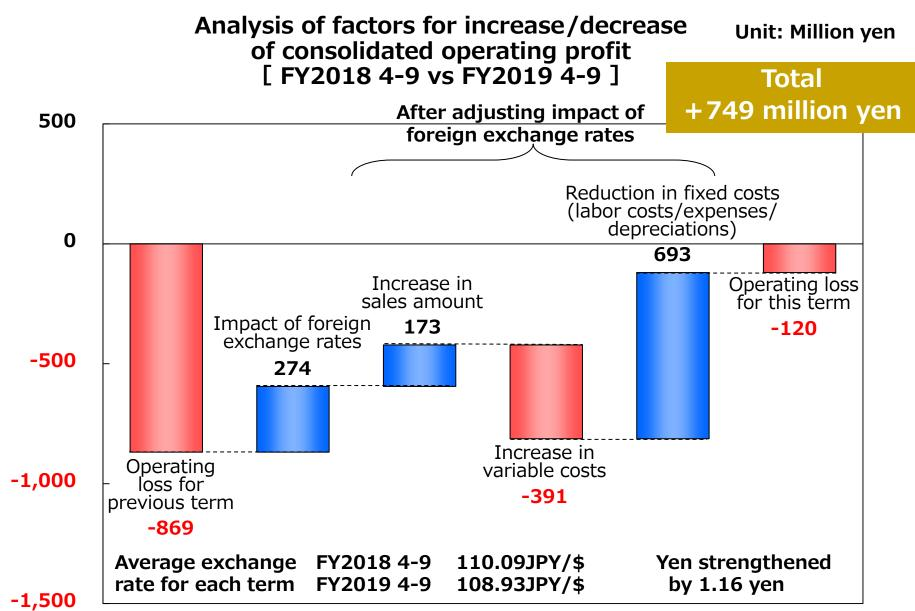
# < Consolidated > 2Q Financial Results (by Quarter)



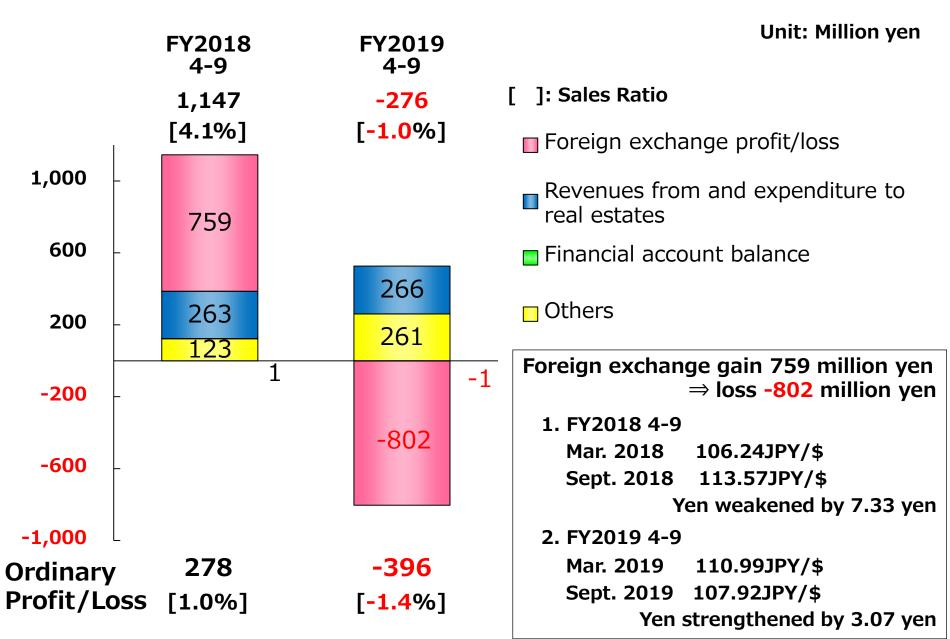
# <Consolidated> Operating Expenses



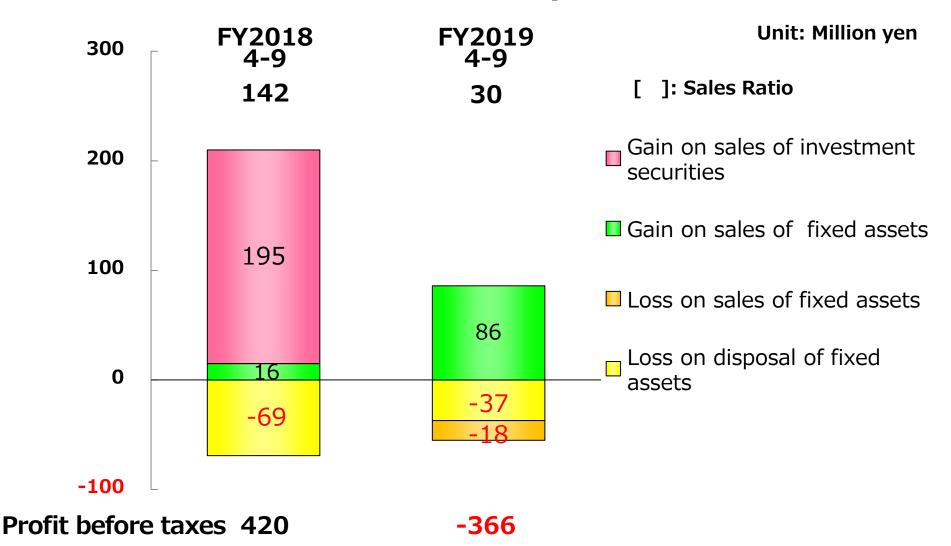
# < Consolidated > Analysis of Changes in Operating Profit



# < Consolidated > Non-operating Profit and Loss



# < Consolidated > Extraordinary Profit and Loss



Income taxes -297 -154

Net Profit/Loss 122 -520
[0.4%] [-1.8%]

# <Consolidated> Segment Information

FY2019 4-9 Unit: Million yen

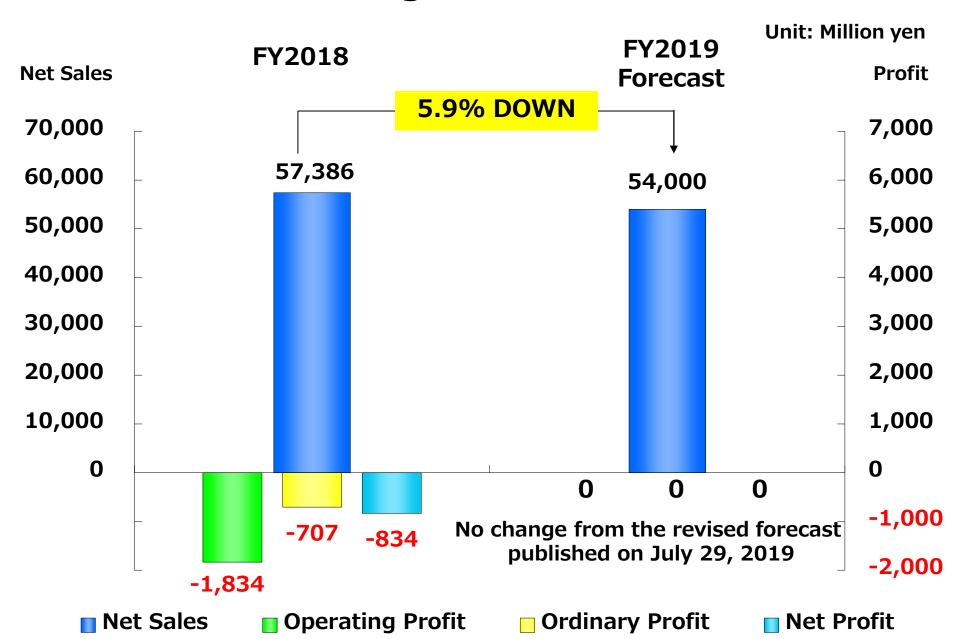
	Reporting Segment					
	CS Division	SCI Division	R&D Center	Total	Others*	TOTAL
Net Sales	9,629	18,616	139	28,385	34	28,419
Operating Profit (Loss)	(28)	80	(154)	(101)	(19)	(120)

### FY2018 4-9

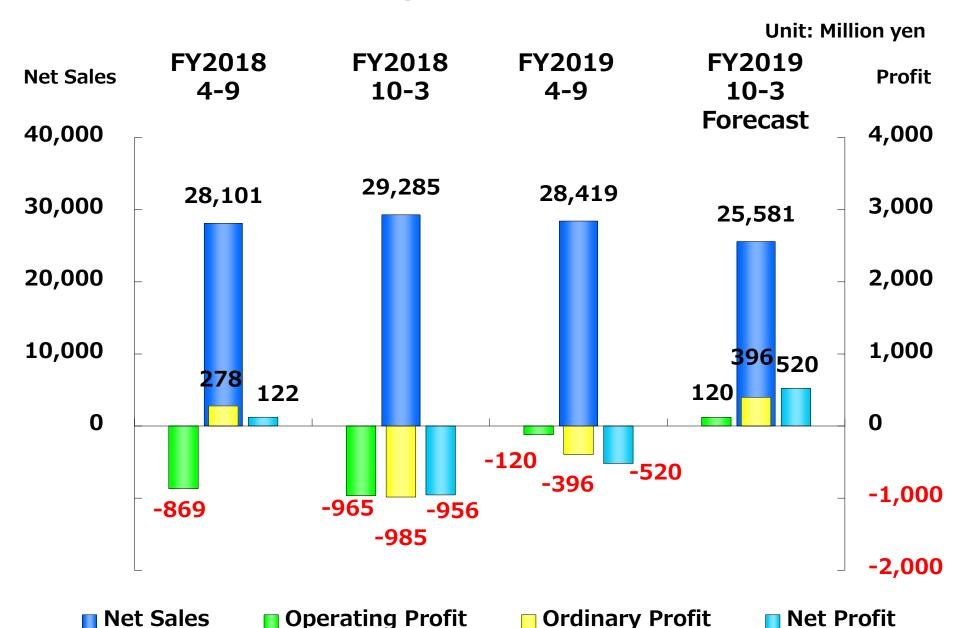
	Reporting Segment					
	CS Division	SCI Division	R&D Center	Total	Others*	TOTAL
Net Sales	11,436	16,468	188	28,092	8	28,101
Operating Profit (Loss)	145	(719)	(189)	(764)	(104)	(869)

<sup>\*</sup>Others: Other components business, lease, real-estate rental, and worker dispatching undertaking

# < Consolidated > Changes in Financial Results (Full-year)



# < Consolidated > Changes in Financial Results (Half year)



# <Consolidated> Cash Position

Unit: Million yen

	Mar. 2019	Sept. 2019	Differential
	(A)	(B)	(B-A)
Assets	58,713	55,718	(2,995)
Cash and cash equivalents	10,889	9,614	(1,274)
Accounts receivable	14,496	15,004	507
Inventories	8,071	6,427	(1,643)
Fixed assets	24,430	23,971	(458)
			(4.700)
Liabilities	30,101	28,307	(1,793)
Accounts payable and accrued expenses	6,792	6,896	103
Interest-bearing debt	18,865	17,154	(1,710)
Net assets	29 612	27.410	(1.201)
	28,612	27,410	(1,201)
Common stock	7,996	7,996	_
Capital adequacy ratio	48.7%	49.2%	0.5%

# <Consolidated> Cash Flow Position

**Unit: Million yen** 

	FY2018 4-9	FY2019 4-9
Cash flow from operating activities	66	2,407
Working capital	(1,689)	1,613
Profit before taxes	420	(366)
Depreciation	1,791	1,656
Others	(456)	(496)
Cash flow from investing activities	(2,335)	(1,543)
Free cash flow	(2,269)	864
Cash flow from financing activities	1,150	(2,146)
Increase/decrease in interest-bearing debt	1,424	(1,704)
Increase/decrease in treasury stock	(6)	(113)
Dividends paid	(263)	(324)
Others	(4)	(5)
Initial balance	10,482	10,776
Final balance	9,014	9,511

# **Annual Dividend**

	At second quarter end	At fiscal year end	Annual
FY2018 Result	0.00 yen	50.00 yen	50.00 yen
FY2019 Result	<u>0.00 yen</u>		
FY2019 Forecast		<u>50.00 yen</u>	<u>50.00 yen</u>

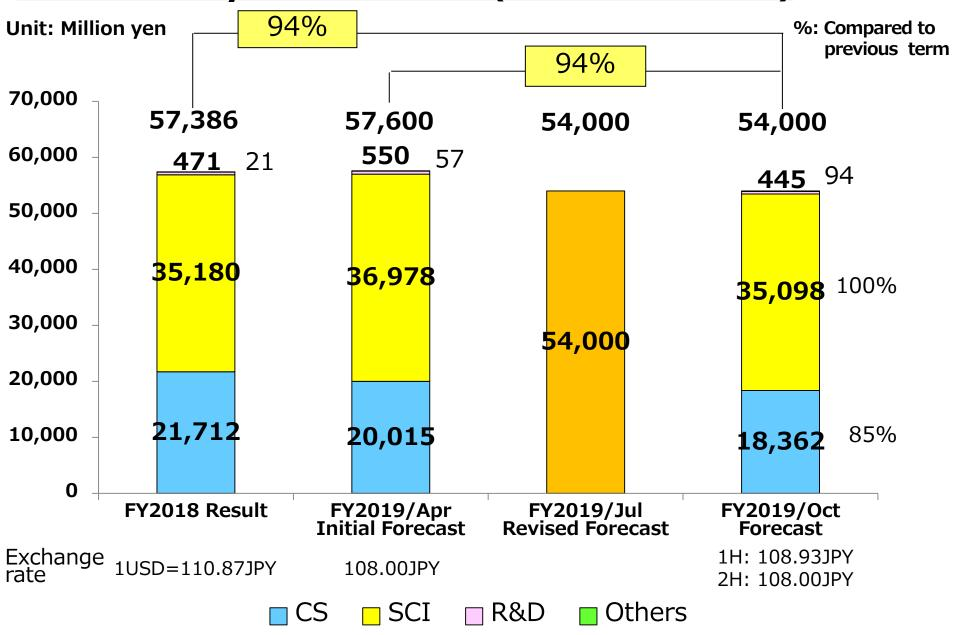
# FY2019 Prospect

President, CEO and COO

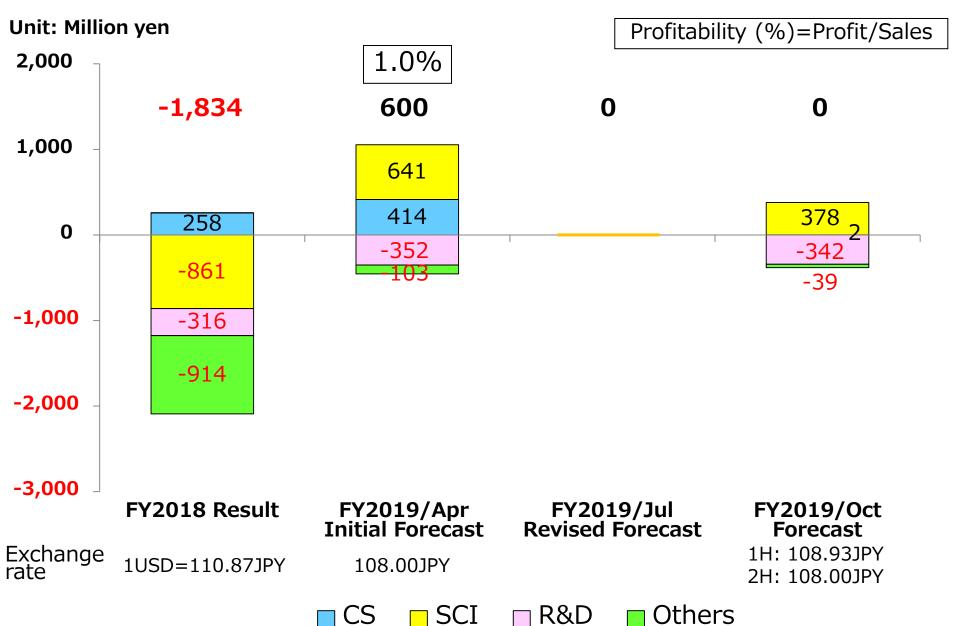
# YASUMITSU IKEDA

### **CREATIVE CONNECTIVITY**

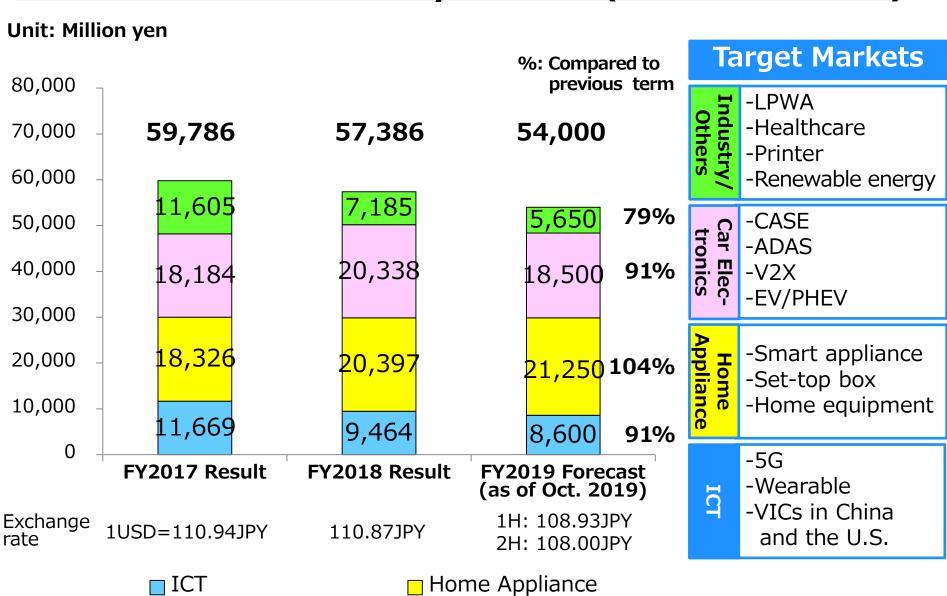
# Net Sales by Product Div. (FY2018-FY2019)



# Operating Profit by Product Div. (FY2018-FY2019)



# Reference: Net Sales by Market (FY2017-FY2019)



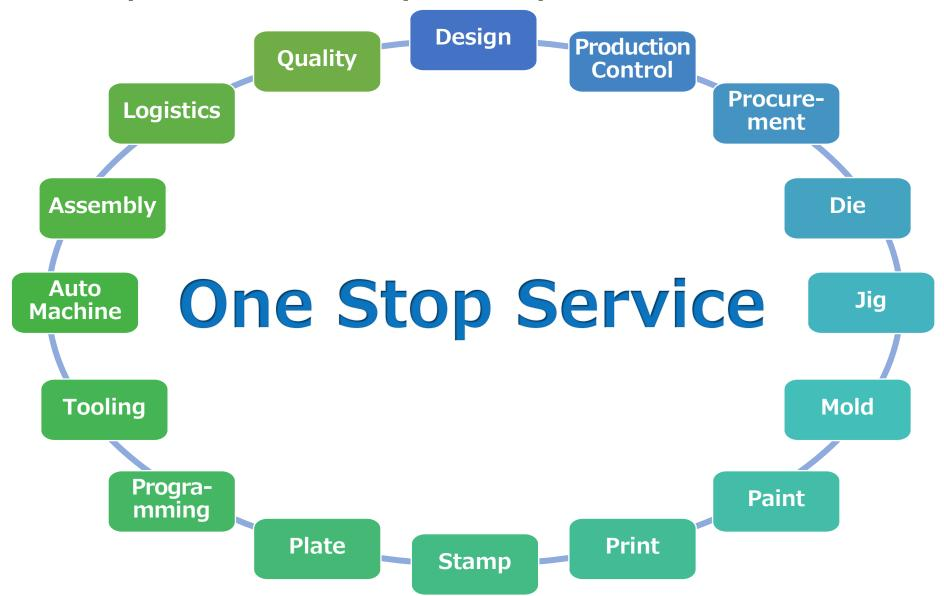
Industry/Others

Car Electronics

- 1. Restore profitability by reducing break-even point.
- 2. Expand business by enhancing cooperation between new system of Product & Sales Div.
- 3. Create new business through open innovation.

# **SMK Dongguan Factory's One Stop Service**

<for Improved Productivity and Acquisition of New Orders>



## **Approach to Car Electronics Market**

2018 2020 2025 **Autonomous** Level Level Level **Target Markets Driving Level** 3 - ADAS - V2X **EV/PHEV** Auto-**Shared Electric** Connected nomous Electric/ Website

### **Connected**

Multi Coaxial Connector "MH-1 Series"

10P High-Speed Connector (5Gbps)

Floating Board to **Board Coaxial** Connector

### **Autonomous**

**Ethernet** Connector

**Camera Module** 

Contactless Occupancy Detection/ **Biometric Sensor** 

### Safety

**Wireless Module** 

**Small Coaxial** Connector for Camera Module

# Entertainment

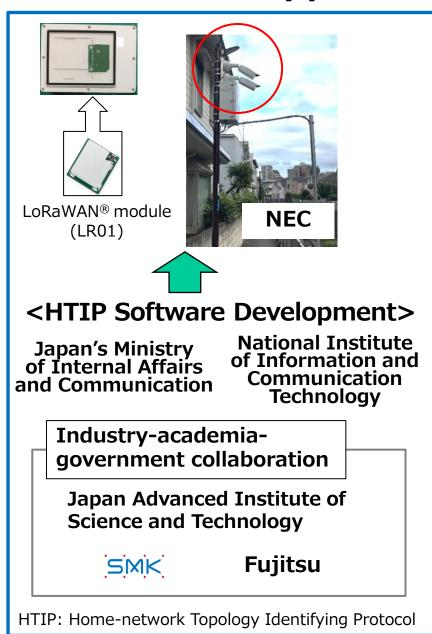
2 Piece Type **FPC Connector** 

**Capacitive Touch** Panel with Large **Curved Cover Panel** 

> 3D Shape **Switch Panel**



# **R&D Center's Approach to Open Innovation**



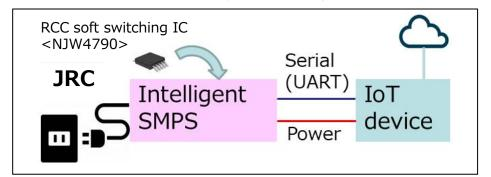
NEC commenced the demonstration experiment of the smart street lighting employing SMK's wireless module in Suginami Ward, Tokyo.

Schedule	2019	2020	2021
Power supply module	Demo	Pilot	Mass Product- ion
HTIP Software	Demo	Pilot	Mass Product- ion
Intelligent SMPS		Demo	Pilot

### <Next Proposal>

### **Intelligent SMPS for IoT Devices**

13% improvement in electrical efficiency compared to the conventionals, even at 10 to 20% light load operation.



# **Notice**

All information in this material concerning the forecast of business achievements, projections of general business conditions and our business strategies is dependent on our conclusion made to a normally foreseeable extent applying information reasonably accessible to us at the time of preparation of this material.

However, the reality is that it contains risks and uncertainties which may cause result to materially differ from business projections, stated or implied, due to situations which are unforeseeable under normal conditions, or of results which are beyond a reasonably foreseeable outcome at that time. Despite our active efforts to disclose information which is considered to be important to investors of our company, total dependence on the business projections in this material, stated or implied, must be refrained from when decisions of any kind are made regarding our company.

### **Notes on Trademark**

- \* LoRaWAN® read mark is registered trademark owned by LoRa Alliance™ and any use of mark by SMK Corporation is under license.
- \* Other products and company names listed in this material are the registered trademarks or trademarks of their respective holders.